Dear colleagues,

Here are the graphs for monitoring the SeaDataNet catalogues content (all documents are available on the extranet of the project under SeaDataNet II> Follow up.

You can see that there are **increases** on the following catalogues: EDMO (+8), EDIOS (+1), EDMERP (+4) and CDI (+5 364) (see Figure 1).

There is no increase on EDMED.

There is a decrease on the CSR (-674) content linked to duplicates checks performed by BSH on BODC records.

For May 2013, the increase in the CDI catalogue is the following (see also Figure 2 and 3):

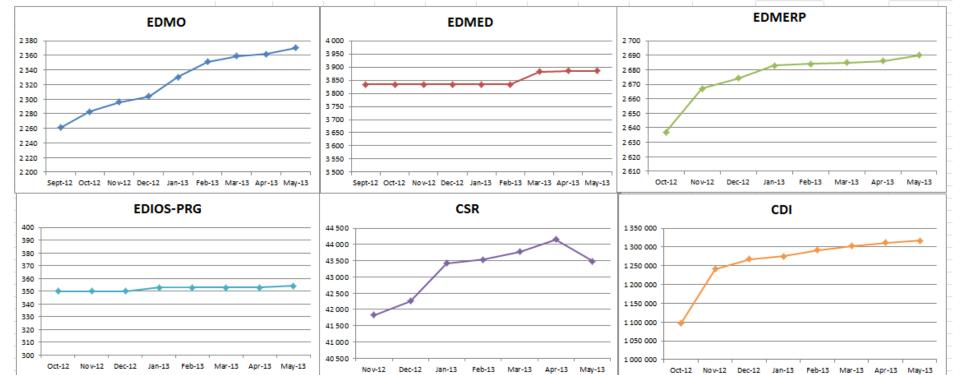
Data centre	Country	Number of new records
HCMR	Greece	+6
NIOZ	Netherlands	-4
TSU-DNA	Georgia	+6
TUBITAK-SHODB	Turkey	+50
UniHB	Germany	+5306
Total		+5364

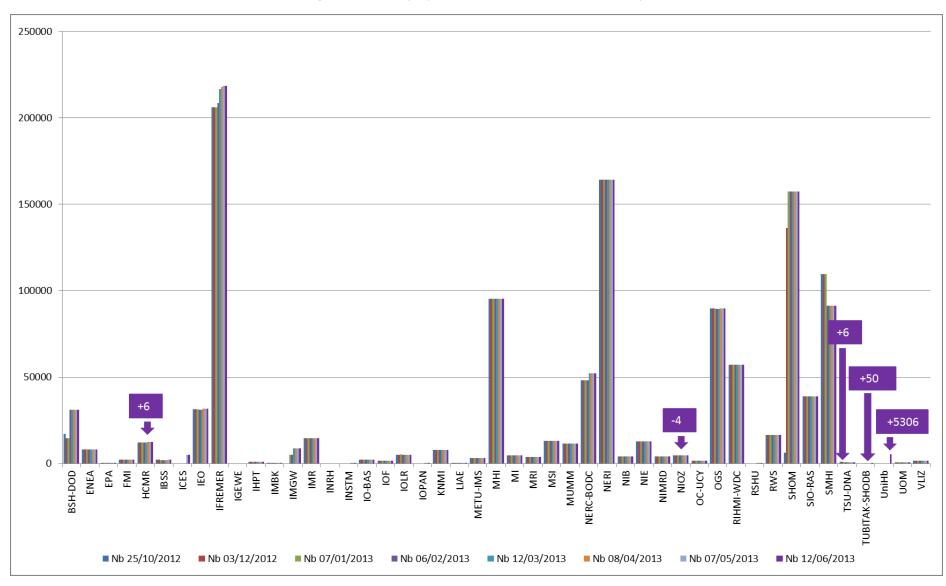
## 2 new data centres are connected: TUBITAK-SHODB (Turkey) and UniHB (Germany).

2 data providers are still not connected but are working on the connection: **IGEWE** (Albania), **INRH** (Morocco). Their connection is planned before the end of July 2013.

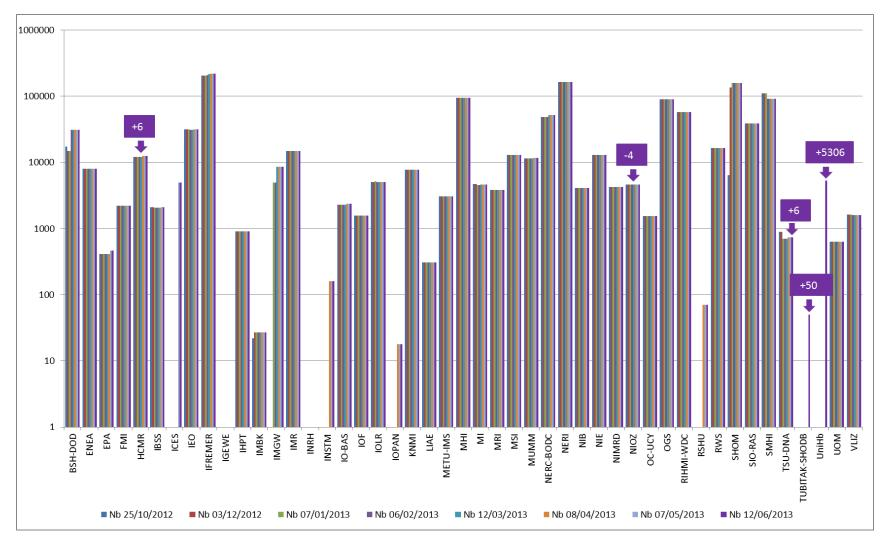
Catalogue	Catalogue	Sept-12	Oct-12	Nov-12	Dec-12	Jan-13	Feb-13	Mar-13	Apr-13	May-13
EDMO : Marine organisations	EDMO	2 261	2 283	2 296	2 304	2 330	2 351	2 359	2 362	2 370
EDMED : Data sets	EDMED	3 834	3 834	3 834	3 834	3 834	3 834	3 882	3 885	3 885
EDMERP : Projects	EDMERP	2 617	2 637	2 667	2 674	2 683	2 684	2 685	2 686	2 690
EDIOS : Programmes	EDIOS-PRG	350	350	350	350	353	353	353	353	354
CSR : Cruises	CSR	41 330	41 481	41 832	42 256	43 423	43 539	43 782	44 153	43 479
CDI : Data	CDI	1 088 322	1 097 399	1 241 010	1 267 669	1 274 982	1 291 491	1 302 629	1 311 827	1 317 191
Number of SeaDatanet connected nodes			38	38	38	38	38	41	42	44
Number of missing SDN nodes			8	8	8	8	8	5	4	2

## Figure 1 - Global counts on all catalogues





## Figure 2 - Nb of CDI per partner, data centres with new data in May



## Figure 3 - Nb of CDIs per partner (logarithmic scale), data centres with new data in May